

PALATINE AMERIQUE (R) USD

French law mutual investment fund

FACTSHEET • 30 mai 2025



MANAGEMENT POLICY

After a market selloff in April following Donald Trump"s tariff announcement, optimism over the US president"s decision to implement a three month rate pause led to a significant market turnaround in May. The CAC 40 was up 2.1%, but still trails other major indices, such as the German DAX, which was up around 7%, and the EuroStoxx 50, which was up 4%. Meanwhile, the Nasdaq rose sharply by 9.6%, while the S & P 500 rose by 6.2% (in euros).

Negotiations between the US and China showed progress, with cuts in reciprocal tariffs, while recession fears eased. However, the American debt issue remains a cause for concern, particularly with Moody"s downgrade, in the middle of a debate in Congress on the budget deficit. Meanwhile, US interest rates continue to rise, with the 10 year rate rising to 4.60%.

In the oil sector, prices fluctuated greatly last week, caught between rumours of rising production and economic uncertainties. First quarter corporate results were reassuring. Debt and trade policy tensions remain issues to watch.

The strategy posted a positive performance this month, significantly outperforming its benchmark. From a sector perspective, technology, industrial and financial services were the main drivers of this performance. Conversely, the healthcare, energy and staples sectors suffered losses, attributed to the change in market regime and a sector rotation towards cyclical sectors.

RISK AND REWARD PROFILE

RISK A	AND R	EWAR	D PRC	FILE		
Lower Ris	k				Hig	her Risk
▼ · · · · · · · · · · · · · · · · · · ·				Tvpica	lly Higher	
. , p				. , , ,	,	
1	2	3	4	5	6	7
This indicator	represents t	he historic anr	nual volatility	of the UCITS ove	er a period of	5 years. The

This indicator represents the historic annual volatility of the UCITS over a period of 5 years. The UCITS risk indicator reflects the exposure of its asset to shares components of its investment universe. Historical data such as those used to calculate the synthetic indicator may not constitute a reliable indication of the future risk profile of the UCITS. The risk category associated with this UCITS is not quaranteed and may change over time. The lowest category does mean « risk ».

FUND OBJECTIVE

The UCITS seeks to closely or outperform the Standard and Poor's 500 ESG TR index over a 5 year period. The fund is exposed at all times from 60% to 100% to equity risk, without being constrained by sector. At least 75% of the fund is invested in US company shares. The Standard and Poor's 500 ESG (USD) TR net dividends reinvested is the UCITS 'ex post reference index. The fund invests primarily in highly liquid large cap companies that make up the S P 500 ESG, using a quantitative investment solution to build an optimal long portfolio.



Kamal CHANCARI
Manager



Juliette JOURNO
Comanager

KEY FACTS

Legal form French UCITS

Management company Palatine Asset Management

ISIN Code FR0014005LO1

AMF Classification Actions Internationales

SFDR classification Article 8

Custodian Caceis Bank

Commercialisation Banque Palatine

Benchmark S&P 500 ESG TR

Recommended investment supérieure à 5 ans

period

Accounting currency Euro
Valorisation Daily

Subscriptions / redemptions Centralisation before 11.30 a.m. daily. Execution

on the basis of the next NAV.

Subscription fee 2,00 % (maximum)

Redemption fee Indéfinie

End of financial year Dernier jour de bourse de décembre

Ongoing charges 2% TTC

DATA AS OF 30.05.2025

NAV265,70 USDNumber of units1 641,552Total net assets56,95 M€Total net assets0,44 M€

PALATINE AMERIQUE | 30.05.2025 1|3



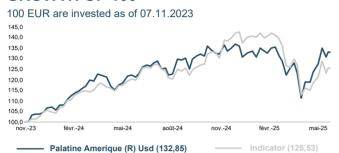
PALATINE AMERIQUE (R) USD

French law mutual investment fund

FACTSHEET • 30 mai 2025



GROWTH OF 100

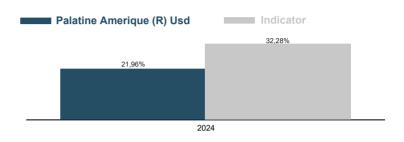


NET RETURNS (in USD)

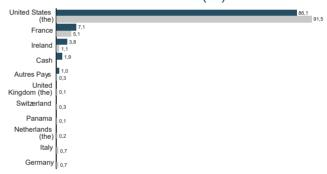
\	,	
CUMULATIVE RETURNS	1 month YTD	12 ms
Palatine Amerique (R) Usd	7,40% 1,63%	9,70%
Indicator	5,70% -1,13%	9,56%
Relative difference	1,70% 2,76%	0,14%
ANNUALISED RETURNS	12 ms	
Palatine Amerique (R) Usd	9,73%	
Indicator	9,59%	
Relative difference	0,14%	
Dot - for the form		

Past performances do not prejudge future performances

CALENDAR YEAR PERFORMANCES



COUNTRY ALLOCATION (%)

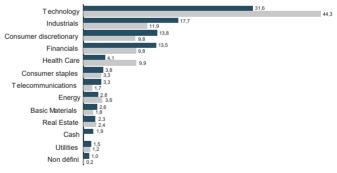


RISK MEASURES (weekly calculation)

ANNUALISED	YTD	12 ms	
Fund volatility	26,3%	21,4%	
Benchmark volatility	26,2%	20,4%	
Tracking error	10,7%	9,6%	
Information ratio	2,6	0,5	
UCITS sharpe ratio	3,9	5,1	
Sharpe ratio indicator	2,9	5,1	



SECTOR ALLOCATION (%)



TOP 5 POSITIONS SHARES

AS OF 30.05.2025

COMPANIES	% NAV	Sector	Ctry
MICROSOFT	7,6%	Technology	USA
NVIDIA	7,1%	Technology	USA
AMAZON.COM INC	4,5%	Consumer discretionary	USA
BROADCOM RG	2,8%	Technology	USA
HOWMET AEROSPACE	1 2,6%	Industrials	USA

TOP CONTRIBUTIONS

BEST CONTRIBUTORS FROM 30.04.2025 TO 30.05.2025

COMPANIES	Contribution	Avg weight
NVIDIA	1,46%	6,75%
MICROSOFT	1,21%	7,48%
BROADCOM RG	0,62%	2,64%
HOWMET AEROSPACE INC	0,52%	2,49%
AMAZON.COM INC	0,51%	4,46%

PALATINE AMERIQUE | 30.05.2025 2 | 3



PALATINE AMERIQUE (R) USD

French law mutual investment fund

advice of financial and tax advisers.

FACTSHEET • 30 mai 2025



3 | 3

IMPORTANT INFORMATION

This document is a promotional document (the "Document"). The Document is published by Palatine Asset Management, a portfolio management company authorised by the AMF (Autorité des Marchés Financiers) n ° GP 05000014. Headquarters: 86, rue de Courcelles 75008 PARIS | 950 340 885 RCS PARIS (the "Management Company").

The funds are a Common Fund for Investments ("FCP"), authorised in France and supervised by the AMF. The FCP is an instrument of collective investment in transferable securities which is governed by Directive 2009/65/EC.

The Document does not constitute neither an offer , nor a solicitation of subscription. I ndications of past performances are not a reliable indication of future performances . Exchange rate fluctuations may affect the value of an investment , up or down.

The list of countries in which the Fund is authorised to market is available on the website www.palatine-am.com . http://www.palatine-am.com. The Management Company may at any time decide to terminate the marketing of the Fund in one or more jurisdictions.

The prospectus of the Fund (the " Prospectus ") and the key investor information document (the " KIID ") must be read before any investment decision is made in the Fund. these documents, along with the latest semi annual and annual reports are available free of charge upon simple request to the Management Company, on the website www.palatine-am.com or through the local facilities https://www.palatine-am.com listed below.

Investors are also strongly advised to read carefully the risk warnings and the regulations contained in the prospectus; it is recommended to seek the

In accordance with Article 93 bis of the Directive 2009/65/EC , the Management Company has the possibility to cease the marketing of all or part of the units of the Fund by means of ad hoc communication as provided for by the law.

The information contained in this Document has been obtained from sources deemed to be reliable; the Management Company may however not guarantee their accuracy or completeness. the information contained in this Document has been calculated on the date of the report indicated on the front page. This Document may be modified at any time without prior opinion.

Any complaint may be sent free of charge to the Management Company, with the Service Treatment of Claims, 86, rue de Courcelles 75008 PARIS, or with

your distributor.

A summary of investors ' rights is available on the website www.palatine-am.com https://www.palatine-am.com/menu-des-liens-utiles/reglementation, as well as the complaint procedure.

No part of the Document may be reproduced, copied, or redistributed without the prior written agreement of the Management Company .

Facilities for investors resident in a Member State of the European Union (EU) or the European Economic Area (EEA) in which THE FUND is marketed

Orders for subscription , redemption and/or switch may be made with (I) your bank , financial intermediary or distributor, (II) the custodian bank CACEIS Bank , 89-91 rue Gabriel Peri 92120 Montrouge , France , or (III) of the Management Company.

All information relating to the procedure of subscription , redemption , switch , or the procedure relating to the payment of dividends is available on the website www.palatine-am.com http://www.palatine-am.com

A the attention of investors residing in France :

The centralising correspondent in France is CACEIS Bank , 89-91 rue Gabriel Péri , 92120 Montrouge , France

The synthetic risk and return indicator represents the historic annual volatility (the no calculation is weekly) over a period covering the last 5 years of the life of the UCI or since its creation in case of a lower life. The UCI is classified on a scale of 1 to 7, according to its increasing level of volatility. The information contained in this document is provided for a purely indicative purpose. For any supplement, you must refer to the KIID and the prospectus. Past performance is based on figures relating to previous years and will not anticipate future performance. They are not constant over the time. Sources: Palatine AM, CACEIS Fund Adm., ITM Concepts, Bloomberg. PALATINE Asset Management - Company Anonyme with capital of 1 917 540 €. Portfolio management company authorised by the AMF No. GP 05000014. Registered Office: 86, rue de Courcelles 75008 PARIS | 950 340 885 RCS PARIS. A company in the BPCE group. address Reporting Client: Horizons 17, 140 Boulevard Malesherbes 75017 PARIS | E mail: amr-reporting@palatine.fr | Tel: 01.55.27.96.29 or 01.55.27.94.26. address: TSA 60140 - 93736 Bobigny cedex 9 | Website: www.palatine-am.com

PALATINE AMERIQUE | 30.05.2025